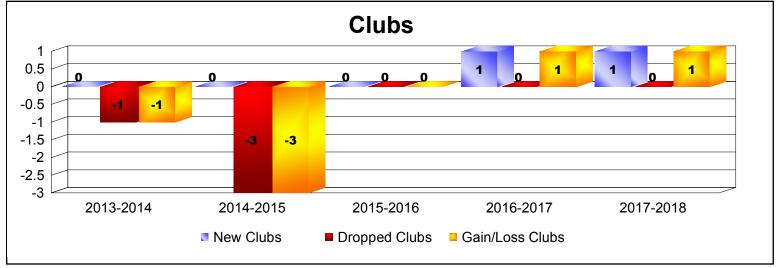
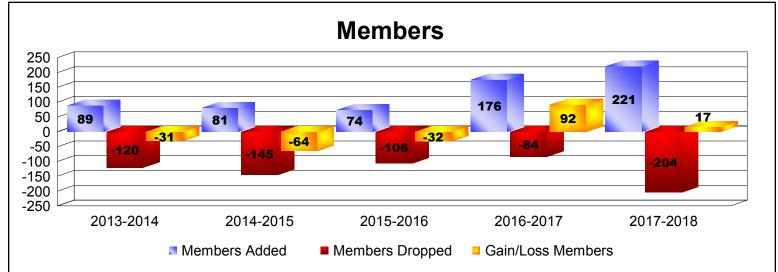
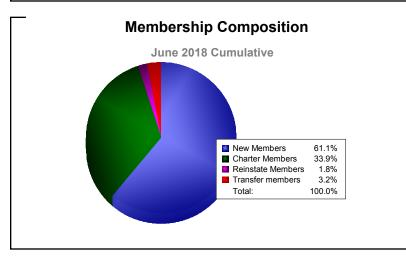
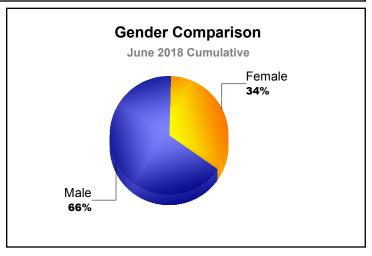
District 11 B1 As of June 2018 Cumulative

Year	New Clubs	Dropped Clubs	Gain/ Loss Clubs	New Members	Charter Members	Reinstate Members	Transfer Members	Total Member Added	Total Members Dropped	Gain/ Loss Members
2013-2014	0	-1	-1	78	1	3	7	89	-120	-31
2014-2015	0	-3	-3	69	3	6	3	81	-145	-64
2015-2016	0	0	0	62	4	2	6	74	-106	-32
2016-2017	1	0	1	100	71	4	1	176	-84	92
2017-2018	1	0	1	135	75	4	7	221	-204	17
Average	0	-1	0	89	31	4	5	128	-132	-4









MBR0065 Page 1 of 1 8/27/2018 9:26:58AM